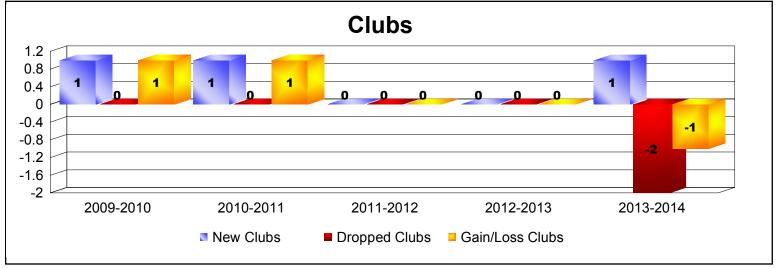
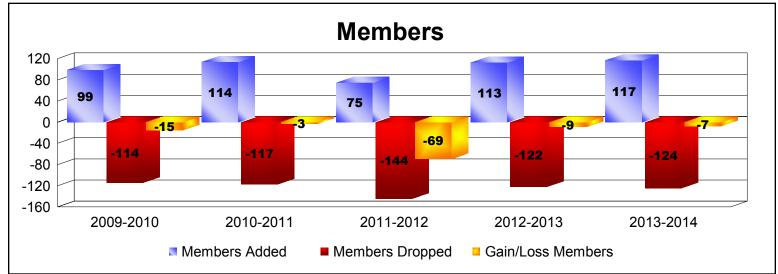
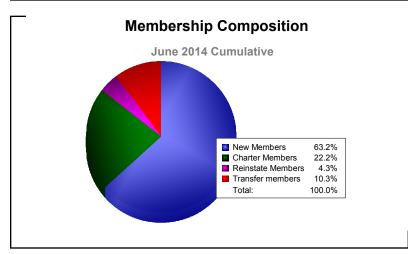
District 32 C

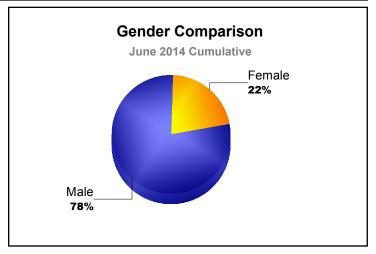
As of June 2014 Cumulative

Year	New Clubs	Dropped Clubs	Gain/ Loss Clubs	New Members	Charter Members	Reinstate Members	Transfer Members	Total Member Added	Total Members Dropped	Gain/ Loss Members
2009-2010	1	0	1	69	21	7	2	99	-114	-15
2010-2011	1	0	1	86	21	2	5	114	-117	-3
2011-2012	0	0	0	66	0	3	6	75	-144	-69
2012-2013	0	0	0	101	0	4	8	113	-122	-9
2013-2014	1	-2	-1	74	26	5	12	117	-124	-7
Average	1	0	0	79	14	4	7	104	-124	-21









MBR0065 Page 1 of 1 9/2/2014 12:32:20PM